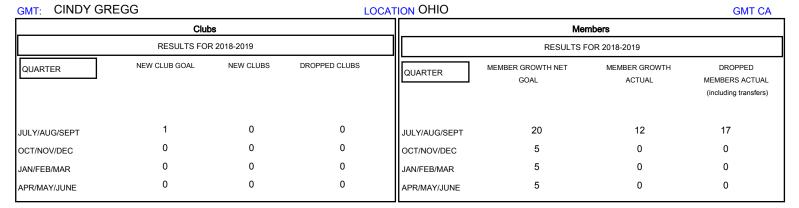
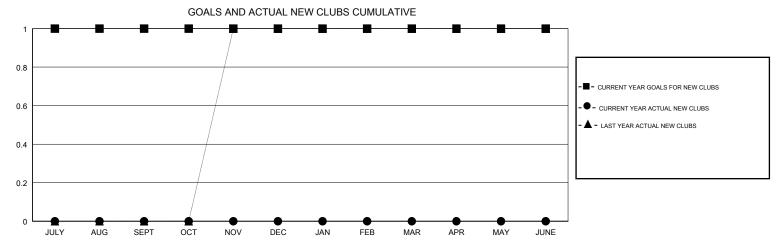


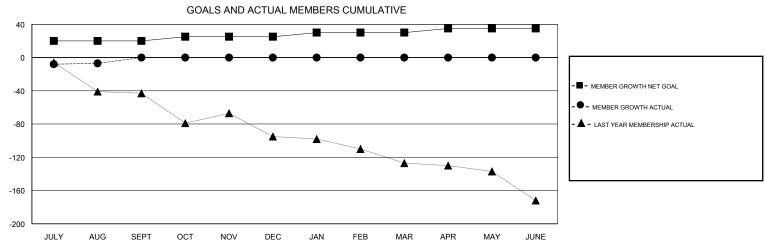
MONTHLY MEMBERSHIP PROGRESS REPORT

District 13 OH3

Results as of: 08/31/2018







DROPPED CLUBS: 0 DROPPED MEMBERS		6 CLUBS OF 56 ADDED 1 OR MORE NEW MEMBERS	GENDER DISTRIBUTION MALE 1,036 (68.29%) FEMALE 481 (31.71%) Women Percentage Fiscal Year Goal: 40%	
DECEASED	2	CLICK HERE FOR CUMULATIVE MEMBERSHIP DATA	TOTAL FAMILY UNIT MEMBERS	291
CLUB CANCELLED	0			454
OTHER	15		FAMILY MEMBERS PAYING HALF DUES	151
TOTAL	17			